



CUSTOMER TECHNICAL MEMO # 299

Subject New ProGlide Jamb and Sill

Sections with Extruded Track

Date: September 2017

Author: Product Development Team

We are very pleased to advise in line with the recent development of the new sections for Altitude we have also developed new jamb and sill sections for ProGlide Sliding Door where the tracks are extruded in. A new threshold has also been designed for the new high back leg sill options.

New section details are as follows:

CODE	DESCRIPTION	MASS	AP	PP
1602510	AD881 Jamb Offset Channel	1.45	598	350
1602511	AD882S ProGlide Sill Slotted	1.821	659	462
1602512	AD883S ProGlide Sill Slotted	1.921	696	499
1602513	AD884 150.3mm Jamb Centre Pocket	1.763	695	399
1602514	AD885 150.3mm Jamb Offset Channel	1.763	695	390
1602515	AD886S ProGlide Sill Slotted	2.437	882	633
1602516	AD887S ProGlide Sill Slotted	2.537	919	672
1602517	AD888 Threshold High Sill	0.520	251	100

These new extrusions have been added to the current version of V6 and AIQ.

Extrusion Technical Manual and Test Result pages have been included for your information. They will also be added to the Tech manuals and Wall Charts when next updated.

If you have any questions please do not hesitate to contact your local Alspec Branch or Area Manager.





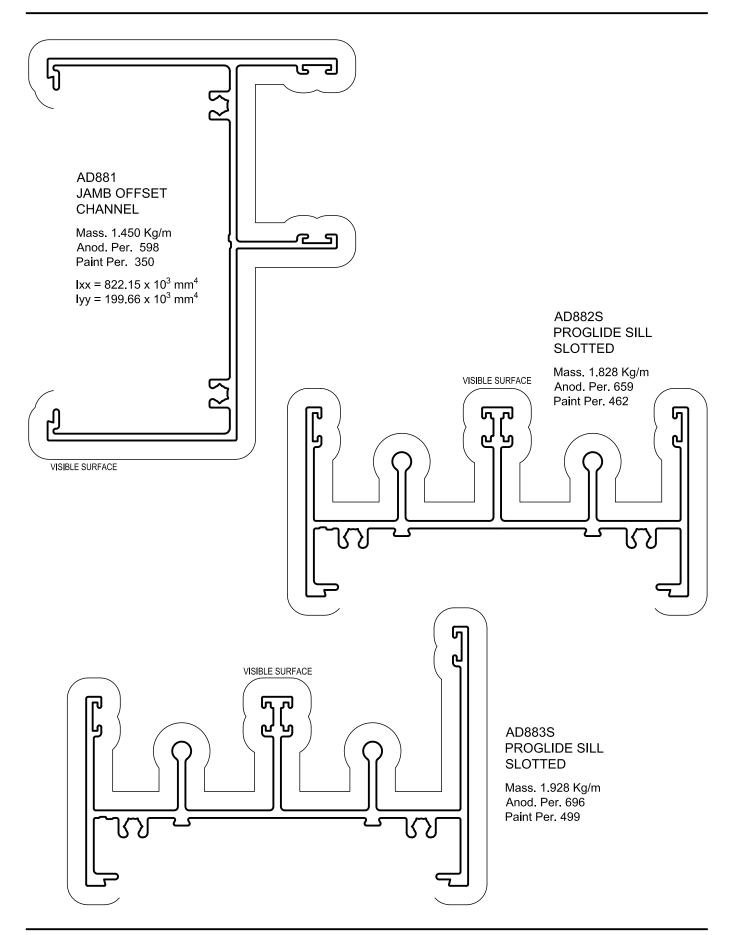






High Performance Sliding Door

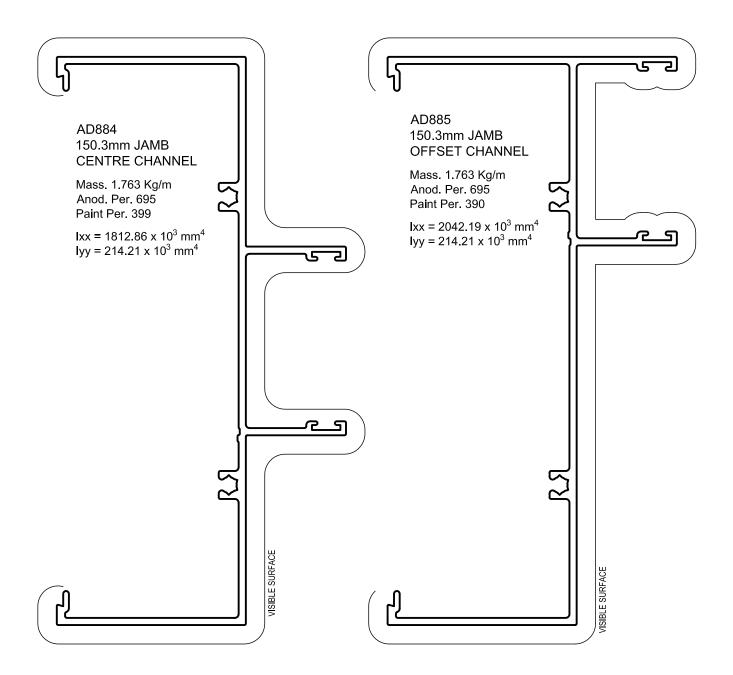
Extrusions





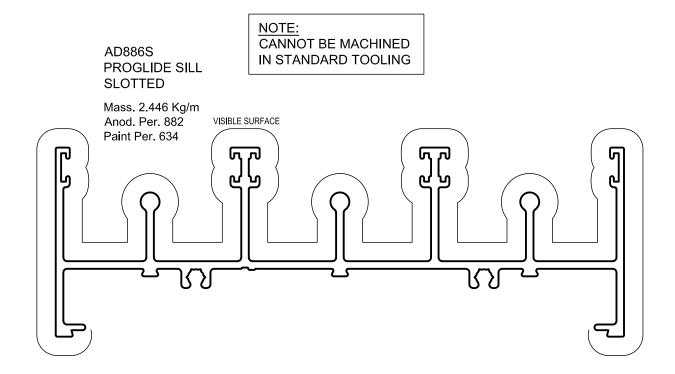
Extrusions - 150.3mm Framing

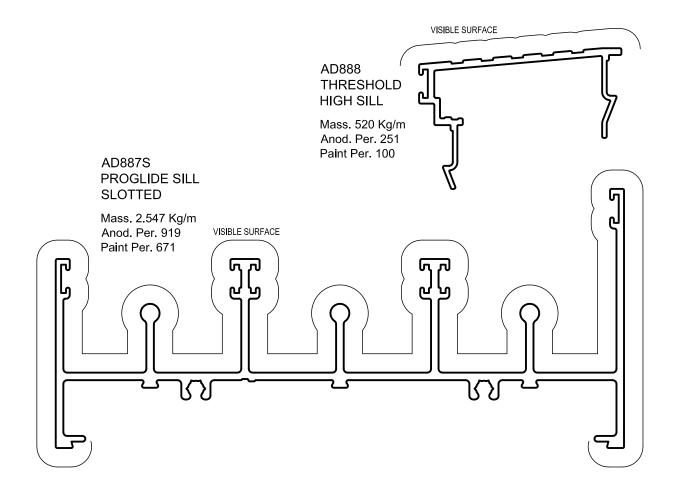
NOTE: CANNOT BE MACHINED IN STANDARD TOOLING





Extrusions - 150.3mm Framing





ALSPEC ALUMINIUM SYSTEMS

TECHNICAL MANUAL

Proglide

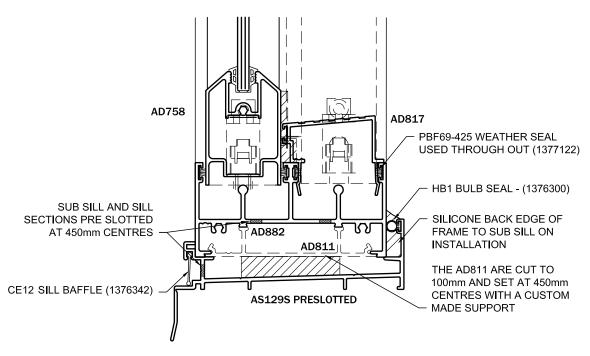
High Performance Sliding Door

Section 2.3 TEST RESULTS - AS2047

Test report: AS17-314

PROGLIDE OXXO FIXED TRACK, AS129S SUBSILL, AD744/AD747, AD748/AD746

Test sample size	2.7.m high x 4.59m wide	
Serviceability load @ L/250	+/-1.3 kPa	
Ultimate load	+/-2.2 kPa	
Water penetration	600 Pa	
Air infiltration @75Pa	+0.27 L/s/m² -0.50 L/s/m²	
Operating Force Test		
Initiating movement	74 N	
Sustaining movement		



NOTE:

- 1. ALL FRAME AND SASH JOINTS SEALED USING 1385509 FOAM TAPE
- 2. FRAME AND INTERLOCKS USED PBF69-425-4B FINSEAL THROUGH OUT
- 3. SILICONE SEAL EACH OF THE CORNERS OF THE SASH GLAZING GASKET
- 4. SUB SILL AND 25 x 25 x 1.6mm ANGLES FITTED AT 450 CTRS, 8x32mm TRUSS HEAD SCREWS USED TO FIT ANGLE TO STRUCTURE, AND AS44 POP RIVETS USED TO POP FRAME TO ANGLE.

DISCLAIMER

Please note that the Test Results shown above reflect specific configurations of a system and are representative only. If a specific high wind load or a different configuration (i.e changes to frames, transoms, mullions) is required on a project please discuss with ALSPEC prior to commencement.

ALSPEC ALUMINIUM SYSTEMS

TECHNICAL MANUAL

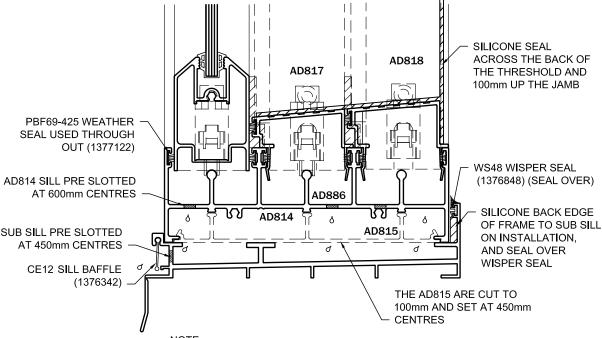
Proglide

High Performance Sliding Door

Section 2.3 TEST RESULTS - AS2047

Test report: AS17-315

PROGLIDE OXX FIXED TRACK, AS632S SUB SILL, AD744/AD747



NOTE:

- 1. ALL FRAME AND SASH JOINTS SEALED USING 1385509 FOAM TAPE
- 2. FRAME AND INTERLOCKS USED PBF69-425-4B FINSEAL THROUGH OUT
- 3. SILICONE SEAL EACH OF THE CORNERS OF THE SASH GLAZING GASKET
- 4. SUB SILL AND 25 x 25 x 1.6mm ANGLES FITTED AT 450 CTRS, 8x32mm TRUSS HEAD SCREWS USED TO FIT ANGLE TO STRUCTURE, AND AS44 POP RIVETS USED TO POP FRAME TO ANGLE.

DISCLAIMER

Please note that the Test Results shown above reflect specific configurations of a system and are representative only. If a specific high wind load or a different configuration (i.e changes to frames, transoms, mullions) is required on a project please discuss with ALSPEC prior to commencement.